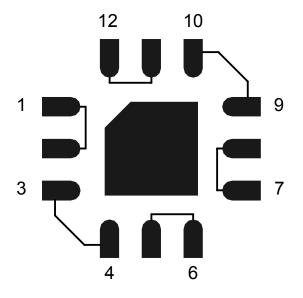
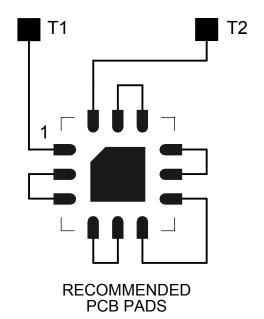
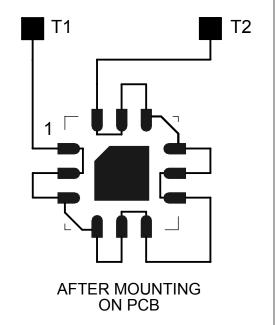
12L QFN DAISY CHAIN **TOP VIEW**

QFN DAISY CHAIN INTERNAL CONNECTIONS



DAISY CHAIN				
NET LIST				
PINS	PINS			
1 ~ 2	3 ~ 4			
5 ~ 6	7 ~ 8			
9 ~ 10	11 ~ 12			





NOTES:

- 1.
- DAISY CHAIN WIRE BONDED TO INTERNAL PADS. SEE NET LIST FOR CONNNECTIONS BETWEEN PINS. 2.
- 3. DRAWING NOT TO SCALE.

<u>TopLine</u> *					
12L QFN - DAISY CHAIN					
PIN CONNECTIONS					
SCALE	SIZE	DRAWING NO.		REV	
	Α	121217		Α	
DO NOT SCALE DRAWING		SHEET 1 OF 1			