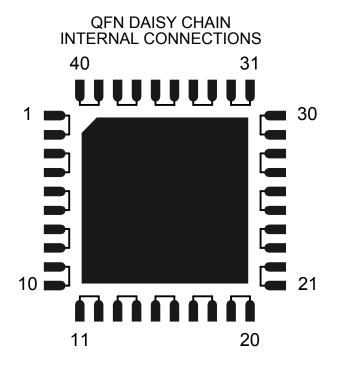
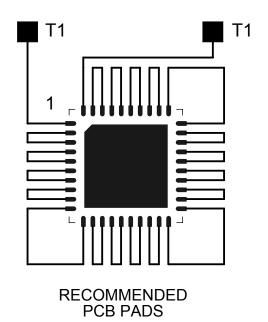
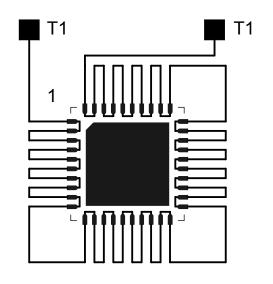
40L QFN DAISY CHAIN TOP VIEW



DAISY CHAIN				
NET LIST				
PINS	PINS			
1 ~ 2	3 ~ 4			
5 ~ 6	7 ~ 8			
9 ~ 10	11 ~ 12			
13 ~ 14	15 ~ 16			
17 ~ 18	19 ~ 20			
21 ~ 22	23 ~ 24			
25 ~ 26	27 ~ 28			
29 ~ 30	31 ~ 32			
33 ~ 34	35 ~ 36			
37 ~ 38	39 ~ 40			





AFTER MOUNTING ON PCB

NOTES:

- 1. DAISY CHAIN WIRE BONDED TO INTERNAL PADS.
- 2. SEE NET LIST FOR CONNNECTIONS BETWEEN PINS.
- 3. DRAWING NOT TO SCALE.

<u>TopLine</u> [®]					
TITLE 40L QFN - DAISY CHAIN					
PIN CONNECTIONS					
SCALE	SIZE	DRAWING NO.		REV	
	Α	124017		Α	
DO NOT SCALE DRAWING		SHEET 1 OF 1			