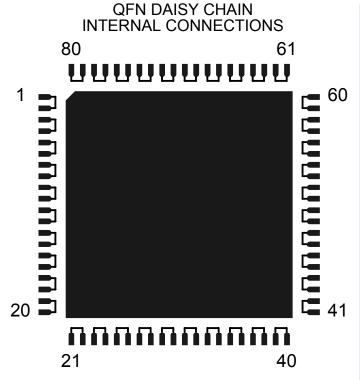
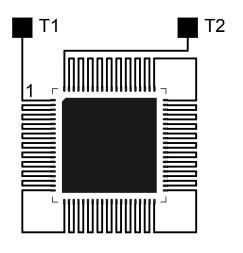
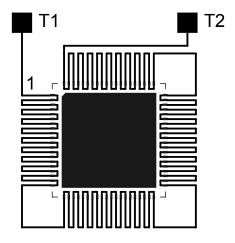
80L QFN DAISY CHAIN TOP VIEW



DAISY CHAIN NET LIST		
PINS	PINS	PINS
1 ~ 2	3 ~ 4	5 ~ 6
7 ~ 8	9 ~ 10	11 ~ 12
13 ~ 14	15 ~ 16	17 ~ 18
19 ~ 20	21 ~ 22	23 ~ 24
25 ~ 26	27 ~ 28	29 ~ 30
31 ~ 32	33 ~ 34	35 ~ 36
37 ~ 38	39 ~ 40	41 ~ 42
43 ~ 44	45 ~ 46	47 ~ 48
49 ~ 50	51 ~52	53 ~ 54
55 ~ 56	57 ~ 58	59 ~ 60
61 ~ 62	63 ~ 64	65 ~ 66
67 ~ 68	69 ~ 70	71 ~ 72
73 ~ 74	75 ~ 76	77 ~ 78
79 ~ 80		



RECOMMENDED PCB PADS



AFTER MOUNTING ON PCB

NOTES:

- 1. DAISY CHAIN WIRE BONDED TO INTERNAL PADS.
- 2. SEE NET LIST FOR CONNNECTIONS BETWEEN PINS.
- 3. DRAWING NOT TO SCALE.

<u>TopLine</u>*

80L QFN - DAISY CHAIN PIN CONNECTIONS

SCALE SIZE DRAWING NO.
A 128017

DO NOT SCALE DRAWING SHEET 1OF 1

REV

Α