
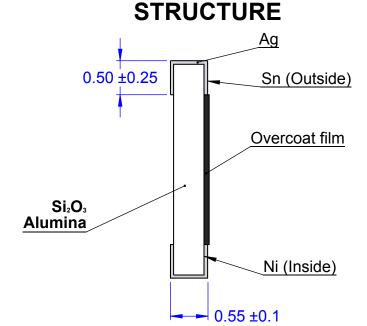
## 2.5 ±0.15 Resistive element 3.2 ±0.15




PCB DIMENSIONS ARE PRESENTED ONLY AS A GUIDELINE. DESIGNERS SHOULD USE THEIR OWN KNOWLEDGE BASE WHEN DESIGNING THE PCB.



NOTES: Current Rating 2A @100WVDC

- 1. DIMENSIONS IN mm.
- 2. TERMINATION: Tin (Sn).
- 3. Pb-FREE AND HALÒGÉN FREE.



APPROVALS		DATE	TopLine <sup>®</sup>					
DR	DRAWN T. Au		08/03/12	<del>C)</del>				
EN	G	M. Hart	08/03/12	TITLE SR1210				
MFG			SMT RESISTOR					
QA			SCALE	SIZE DRAWING			REV	
CUST				Α	121211		A	
REVISED			DO NOT SCALE DRAWING			SHEET 1 OF 2		

